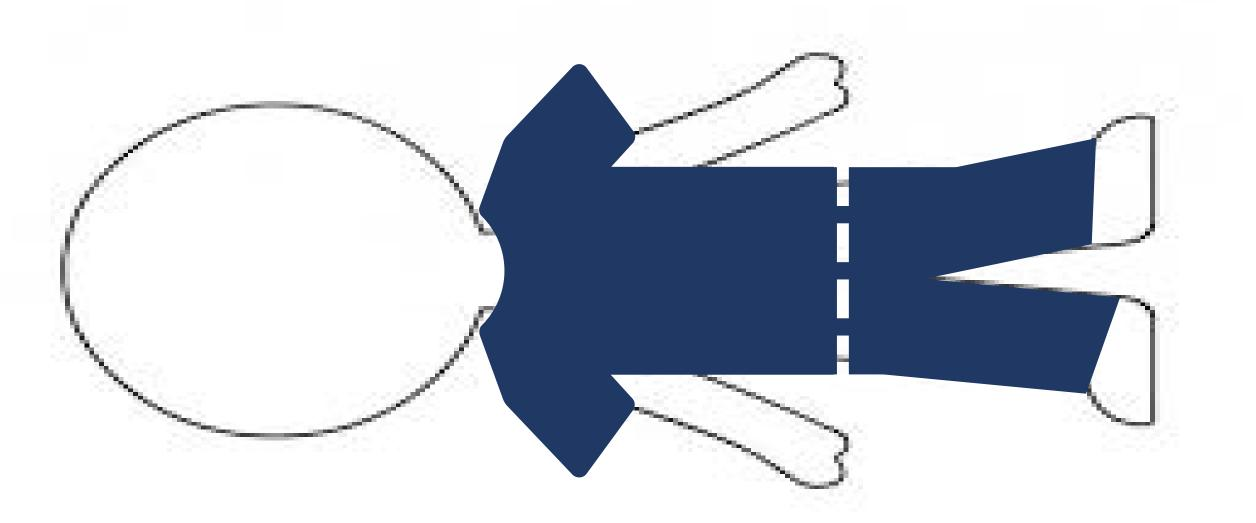

Instructions for Assembly

- Cut out paper doll and PPE items and laminate (so that it can be wiped down and reused between team members).
- Make sure you have 1 copy of the DONNING and DOFFING Action Cards (pages 6, 7, 10-12) - AND 2 copies of the DONNING and DOFFING Answer Sheets (pages 8-9, 13-15).
- Cut the set of the DONNING and DOFFING Cards and 1 set of the DONNING and DOFFING Answer Sheets.
- Using the DONNING and DOFFING card answer sheet squares (with numbers) that you have cut, adhere them to the back of the DONNING and DOFFING Action Cards in the correct order the actions should be performed.
- Laminate the DONNING and DOFFING Action Cards and the other DONNING and DOFFING Answer Sheets. (so that it can be wiped down and reused between team members).

Instructions For Use

- Using the DOFFING Action Cards, have the Team Member complete the DONNING sequence by placing the correct card in order on the DONNING Answer Sheet.
- 2. Once they have placed all the card, have them check their actions by turning over the cards to see if it matches the number on the Answer Sheet.
- 3. Once they are able to correctly place all of the DONNING Action Cards, complete the same exercise using the DOFFING Action Cards.
- 4. After they have completed the DONNING and DOFFING Action Cards exercise, have them DON and DOFF PPE in the correct sequence using the paper doll.
- 5. Once they have completed all of these steps, using the Donning/Doffing observation sheets, have them mime the actions and complete observation form.

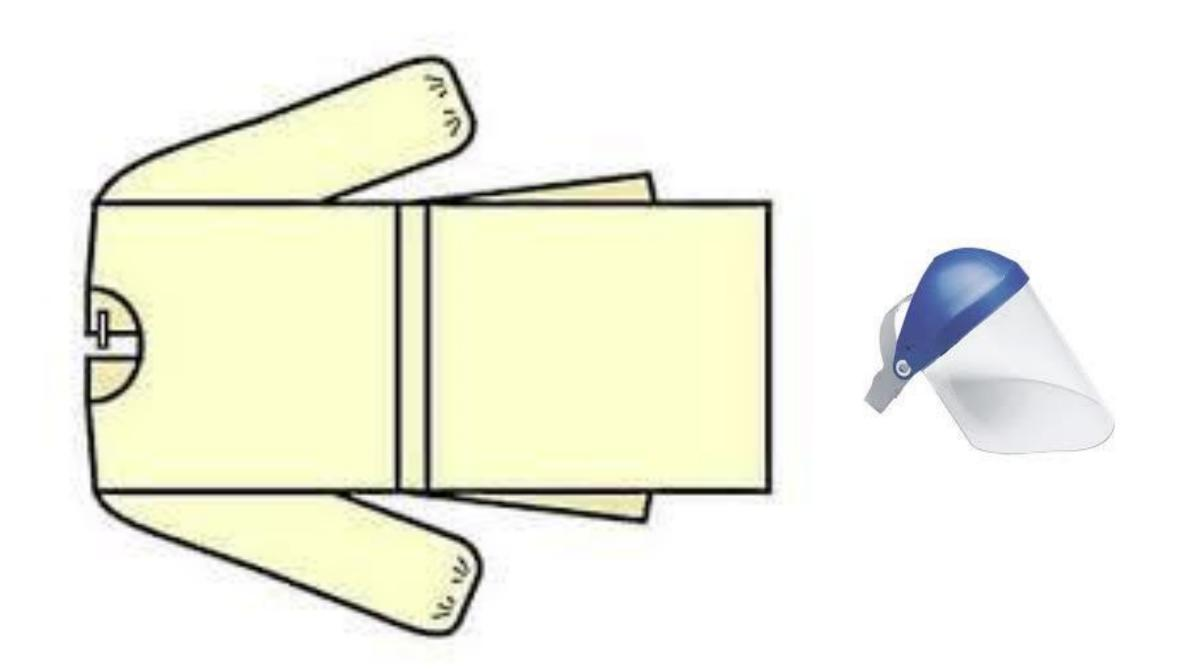












DONNING -ACTION CARDS

Gather PPE

Remove personal items (watch, jewelry, phone)
Secure eyeglasses/hair

Inspect PPE
(no
tears/rips,
correct size)

Perform hand hygiene

Don gown

Don mask

DONNING-ACTION CARDS

Don face shield or goggles

Done 1
pair of
gloves

Inspect PPE while moving (extend arms, bend at waist, squat)

DONNING-ANSWER SHEET

DONNING-ANSWER SHEET

7 8

DOFFING -ACTION CARDS

Inspect PPE
(visible
contamination,
cuts, or tears)

Perform hand hygiene on gloved hands

Remove Gown

Discard in trash (in patient room)

Remove Gloves Discard in trash (in patient room)

DOFFING ACTION CARDS

Perform hand hygiene

Remove face shield

Discard in trash (in patient room)

Perform hand hygiene

Exit patient room

Perform hand hygiene

DOFFING-ACTION CARDS

Remove mask Discard in trash (outside of patient room)

Perform hand hygiene

DOFFING-ANSWER SHEET

DOFFING-ANSWER SHEET

DOFFING-ANSWER SHEET

13 14 15

DONNING -ANSWER KEY

1 Gather PPE

4
Perform hand
hygiene

7
Don face
shield or
goggles

Remove
personal items
(watch, jewelry,
phone) Secure

eyeglasses/hair

5 Don gown

8
Done 1 pair of
gloves

Inspect PPE
(no tears/rips, correct size)

6 Don mask

Inspect PPE while moving (extend arms, bend at waist, squat)

DOFFING -ANSWER KEY

Inspect PPE (visible contamination, cuts, or tears)

4
Discard in trash
(in patient room)

7
Perform hand
hygiene

10 Perform hand hygiene

13

Remove mask

Perform hand hygiene on gloved hands

5 Remove Gloves

8 Remove face shield

11 Exit patient

room

14
Discard in trash (outside of patient room)

3 Remove Gown

6
Discard in
trash
(in patient
room)

9
Discard in
trash
(in patient
room)

12 Perform hand

hygiene

15
Perform hand
hygiene